





MINI DICTIONARY The end of year party

DISCOVERY The Tower of London

Subscribers to Ready can download recorded Go to www.elilanguagemagazines.com, click on 'Downloads' and enter the access code printed in every issue.

TEACHER'S NOTES

Teachers, subscribe to Ready and download recorded material (MP3 format) and the Teacher's Guide with specially written activities for all five issues of Ready (pdf format). Register in the Teacher's resources area at
www.elilanguagemagazines.com



Hello again, readers!

This is the last issue of the year. So, let's talk about... holidays! I love the holidays: riding around on my bike in the sun, walks in the park, and especially trips to the beach! In this issue we'll talk about a very special event which happens in June -World Oceans Day!

Have a wonderful summer break!

Lynn

- **Contents**
- 2 A rhyme Hooray for the holidays!
- 4 Mini dictionary The end of year party
- 6 Fun and games!
- Discovery

The Tower of London

- 10 Story Corner The day of the end of year party
- 12 Culture site World Oceans Day
- 14 Let's play at Forest Farm!
- 16 **Delicious desserts** Fruit ice-lollies

Ready for English info@elimagazines.com











A rhyme Hooray for the holidays!

Hoory, hoory, it's the last day of school! The holidays are starting. Wow that's cool!

© 2020 ELI srl / C.P. 6, 62019 Recanati / T (071) 750701 / Fax (071) 977851 / info@elionline.com / www.elionline.com Direttore responsabile: Lamberto Pigini / Realizzazione testi: Lynn Bulmer / Autorizzazione tribunale n. 309 del 14 giugno 1989.





1, 2, 3, bye bye books and sums! 4, 5, 6 let's just have some fun!

We need a ticket for our trip, Shall we travel by plane or train or ship?

1, 2, 3, bye bye books and sums! 4, 5, 6 let's just have some fun!

I'm going to Grandma's for a holiday We'll go to the beach and play all day.


1, 2, 3, bye bye books and sums! 4, 5, 6 let's just have some fun!

7 and 8 summer is finally here 9 and 10 "Hooray" we all cheer!

Mini dictionary 222 The end of year party M M Read the school yard kiosk candy floss sweets words aloud. raffle first prize face paints clown 4



Fun and games!



Find 13 words from the mini dictionary and use the remaining letters to complete Charlotte's message.

| С | 0 | М | F | Α | С | Ε | Р | Α | I | N | Т | S |
|---|---|---|---|---|---|---|---|---|---|---|---|---|
| E | С | Α | N | D | Υ | F | L | 0 | S | S | Ε | W |
| S | K | I | Т | Т | L | Е | S | V | Е | R | Υ | Е |
| 0 | N | Ε | L | Ε | Т | S | I | N | G | S | С | Е |
| С | L | 0 | W | N | E | Т | L | E | В | R | Α | Т |
| Т | E | S | С | Н | 0 | 0 | L | Υ | Α | R | D | S |
| W | I | T | Н | Α | S | 0 | Р | R | I | Z | Ε | U |
| В | Α | L | L | 0 | 0 | N | М | K | I | 0 | S | Κ |
| R | Α | F | F | L | Ε | S | М | Ε | Α | С | T | R |

2 Make sentences and match to the pictures.

- 1 candy / eats / some / Charlotte / floss
- 2 stage / the / sings / and / on / Dylan / dances
- 3 wins / prize / at / the / Hattie / first / raffle
- 4 loves / really / the / Robby / face / stand / painting
- 5 with / in / Gracie / the school / plays / the clown / yard
- 6 Charlie / the skittles / to play / at the party / with / prefers













Charlie is playing the raffle. Who wins?
Find six words in the candy floss and put the remaining letters together to find out!



4 What about you? What do you like to do at the end of year party?

| Ι | [like . | | | | | | • | |
|---|----------|------|---------------------|---------------|-----------------|-----------------|---|---|
| | | | | | | | | |
| | | | • • • • • • • • | • • • • • • • | • • • • • • • • | | | • |
| | | | | | | | | |
| | | | | | | . . | | |

Discovery



In fact, there are over 23,000 precious jewels in the tower! A family of black birds called ravens lives at the Tower. People think that if the ravens leave the Tower of London, that will be the end of the Royal Family! The Tower of London is guarded by soldiers called Beefeaters. They wear blue and red uniforms with wide hats.



The day of the end of year partu

Let's have a big party to celebrate the beginning of summer!



It's the last day of school at Forest Farm. Hattie has a brilliant idea!



Our friends are in the school yard, trying to organise everything.

Dylan! What are you doing?

Help! I'm trapped in the candy floss!



Charlotte starts work, but... What is Dylan doing? He's very pink!



Everyone laughs. Dylan is very funny! Robby is organising the kiosk.



No, I've got a little problem.



Gracie is organsing the raffle and she has a little problem...

We'll help you, Gracie! Thank you, Hattie! I don't have a first prize for the raffle!



Hattie wants to help her friend Gracie, too. She's very kind!




Charlie has an idea. He suggests the first prize for the raffle.



Now, everyone is busy! Charlie organises the balloons.

Culture site



It's the summer! What better time of year to get to know the sea and all its interesting creatures? Let's celebrate World Ocean's Day!

All around the world, World Ocean's day is celebrated every year on 8th June. The aim of World Oceans Day is to help people to understand how important the oceans are to our planet and to learn how to help it survive. Over 2000 organisations in over 140 countries organise special events to promote a healthier ocean and a better future for our planet.

#5fortheoceans

As we all know, plastic in our oceans is a very big problem for sea life. In




2018, the Sea Shepherd Conservation Society invited the international public to take part in the #5fortheoceans challenge. The aim was for every person to help clean up their local beaches and rivers by picking up just 5 pieces of plastic waste from their water systems, and post photographs on social media.



The response was incredible! People picked up plastic waste from beaches as far away as Canada, Sweden and Japan!



Do you live near the sea, or perhaps a river or lake? What can you do to help the wildlife living there? Maybe you can take part in a clean-up like





#5fortheoceans, or maybe you would like to organise a sea-life art competition at your school, a music event, or even a film night. Whatever you can do, it will help to keep our waters healthy! Contact worldoceansday.org to get involved!



Match the sea animal with the description.

- 1. It has eight arms and a soft body.
- 2. It's a black and white bird, but it can not fly.
- **3.** It has a hard shell and it walks sideways.
- 4. It is a reptile which lives in water. It has a hard shell which it can hide inside.
- 5. It is very intelligent and friendly. It uses sound to hunt and find its family.

- a. A dolphin
- **b.** An octopus
- **c.** A turtle
- d. A penguin
- e. A crab

Answers on page 11.

Let's play at Forest Farm!

Read the story and complete the activities.

Read and put a cross next to the correct answer.


- 1 The Forest Farm friends are
- a in the school yard
- **b** at the school gardens
- c in the school kitchen
- 2 To celebrate the summer, Hattie suggests
- a III a big pic-nic
- **b** a comeptition
- c an end of year party

- 3 Charlotte makes
- a some candy floss
- **b** some sweets
- c some fruit cocktail
- 4 First prize at the raffle is
- a a ride in a hot air balloon
- **b** a bakery course
- c a teddy bear

2 Solve the anagrams.

- 1 Gracie is R R O W D I E _ _ _ _ because she didn't win first prize in the raffle.
- 2 Dylan is NYFNU____ because he's all pink, like candy floss!
- **3** Hattie is very N K I D _ _ _ and she wants to help Gracie. **4** Charlie has a L R C E V E _ _ _ idea!

3 Match the characters and their balloons and write the colours.



Hattie's balloon

is blue.

Answers on page 11.

ELD Liven up your lessons!



ELI Language Magazines

www.elilanguagemagazines.com





Strawberry Ice lollies

For our final recipe of the year we chose something delicious, easy to make, and very cool for those hot summer days — strawberry ice lollies! You can keep the lollies in the freezer for up to 2 months... but we think you will want to enjoy then right now! Have a great summer holiday!

Ingredients

- **400g** ripe strawberries
- 200ml semiskimmed milk
- **400g** can of condensed milk

Method

- Chop strawberries and mix them in a blender until smooth.
- Mix in milk and condensed milk.
- Pour the mixture into 12 ice-lolly moulds. Attach the tops of the moulds or insert wooden ice-lolly sticks.
- Freeze for a minimum of 4 hours, until until solid.

